For Commercial, Industrial & Marine Applications

Job Name	Contractor
Job Location	Approval
Engineer	Contractor's P.O. No.
Approval	Representative
T	

B-CHP

Clamps & Hangers

Specification

BLÜCHER PIPE AISI Type 316L (standard) stainless steel pipe system, with Push-Fit socket connections with EPDM (standard) sealing ring. All BLÜCHER PIPE to be treated with pickling and passivation finish process.

Joint Clamp Dimensional Chart

	•	
Model No.	D	
JC-1.5	1.5"(40)	
JC-2	2"(50)	
JC-3	3"(75)	
JC-4	4"(110)	
JC-6	6"(160)	
JC-8	8"(200)	
JC-10	10"(250)	

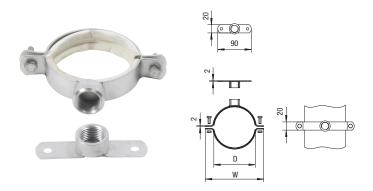
Global Ref. # 847.XXX.XXX



2-Piece Pipe Hanger Dimension Chart

Model No.	D	Thread Size	
PH2-1.5- ³ /8	1.5"(40)	3/8"	
PH2-1.5-1/2	1.5"(40)	½" BSP	
PH2-2-3/8	2"(50)	3/8"	
PH2-2-1/2	2"(50)	½" BSP	
PH2-3-3/8	3"(75)	3/8"	
PH2-3-1/2	3"(75)	½" BSP	
PH2-4-3/8	4"(110)	3/8"	
PH2-4-1/2	4"(110)	½" BSP	
PH2-6-3/8	6"(160)	3/8"	
PH2-6-1/2	6"(160)	½" BSP	

Global Ref. # 895.012.XXX



2-Piece Pipe Hanger

NOTICE

The information contained herein is not intended to replace the full product installation and safety information available or the experience of a trained product installer. You are required to thoroughly read all installation instructions and product safety information before beginning the installation of this product.

Approvals



Compliance with NSF/ANSI/3-A 14159-1-Hygiene Requirements for the Design of Meat and Poultry Processing Equipment



Product is certified to the uniform plumbing code ASME A112.6.3

Watts product specifications in U.S. customary units and metric are approximate and are provided for reference only. For precise measurements, please contact Watts Technical Service. Watts reserves the right to change or modify product design, construction, specifications, or materials without prior notice and without incurring any obligation to make such changes and modifications on Watts products previously or subsequently sold.



A WATTS Brand

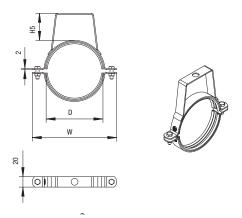
Adjustable Pipe Hanger Dimensional Chart

Model No.	D	
PHA-1.5	1.5"(40)	
PHA-2	2"(50)	
PHA-3	3"(75)	
PHA-4	4"(110)	
PHA-6	6"(160)	

Global Ref. # 895.200.XXXS



Adjustable Pipe Hanger



Sway Brace

Model No.	
SB-1	

Global Ref. # 847.000.000



Sway Brace

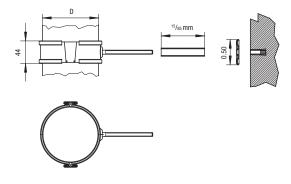
Pipe Hanger Dimensional Chart

Model No.	D	
PH-2	2"(50)	
PH-3	3"(75)	
PH-4	4"(110)	
PH-6	6"(160)	

Global Ref. # 860.040.XXX



Pipe Hanger





© 2019 Watts

ES-B-CHP 1938